
# **Technical data sheet** US 5 support A4

### Item number: 6341241





Suspended support (U profile) with welded head plate. For fastening to horizontal concrete ceilings and steel girders. For bracket widths of 400 mm or more, or if the bracket is mounted at the end of a suspended support, we recommend the use of the spacer, type DSK 45.

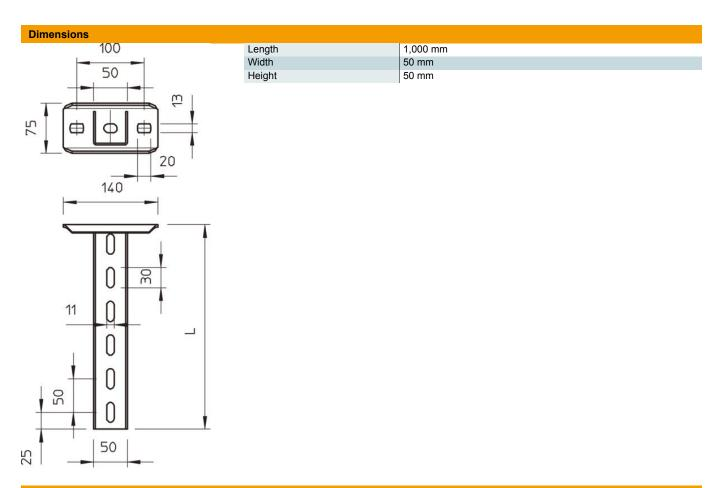


2B Bright, treated

#### Master data

| Item number         | 6341241                |
|---------------------|------------------------|
| Туре                | US 5 K 100 A4          |
| Description 1       | Support                |
| Description 2       | with welded head plate |
| Manufacturer        | OBO                    |
| Dimension           | 50x50x1000             |
| Material            | Stainless steel        |
| Surface             | Bright, treated        |
| Surface standard    |                        |
| Smallest sales unit | 1                      |
| Unit of quantity    | Piece                  |
| Weight              | 300 kg                 |
| Weight unit         | kg/100 pc.             |
|                     |                        |





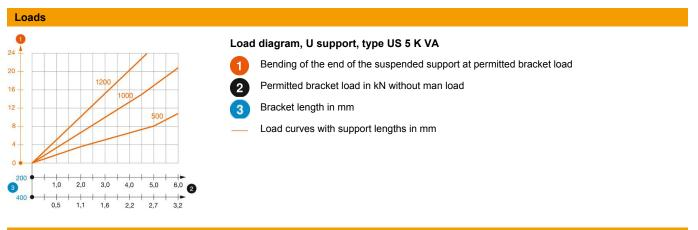
Technical data

| Version for                   | U profile |
|-------------------------------|-----------|
| Bracket length 200            | 5.75 kN   |
| Bracket length 400            | 3.1 kN    |
| Bracket length 600            | 2.2 kN    |
| Maintain electrical functions | no        |
| Material thickness            | 2.5 mm    |
| Maximum tensile load          | 10 kN     |
|                               |           |

# Technical data sheet US 5 support A4

### Item number: 6341241





| Characteristic anchor load values for US 5 K suppor | Characteristic | anchor load | values for | US 5 K support |
|---|----------------|-------------|------------|----------------|
|---|----------------|-------------|------------|----------------|

| Single-sided load |                    |      |      |      |  |  |
|-------------------|--------------------|------|------|------|--|--|
|                   | Max. load [kN]     |      |      |      |  |  |
|                   | Bracket width [mm] |      |      |      |  |  |
| Anchor type       | 110%               | 210  | 310  | 410  |  |  |
| BZ3 10x90/0-30    | 4.31               | 3.18 | 2.51 | 2.06 |  |  |
| BZ3 12x110/0-35   | 5.82               | 4.29 | 3.39 | 2.77 |  |  |

Max. total load F = cable weight + cable tray + bracket + suspended support. The tabular values for double-sided loads take the available axis spacing ai = 10 cm into account. The stated values are based on uncracked concrete of compressive strength C20/25. Please comply with the installation conditions of ETA(anchors).